

ELEVATION A

THE SPRING TH-4 2,001 SQ. FT. **THE GULF TH-1** 1,655 SQ. FT.

THE CREEK TH-2 1,780 SQ. FT.

THE CANAL TH-3 1,877 SQ. FT. **THE BROOK TH-5** 2,056 SQ. FT.



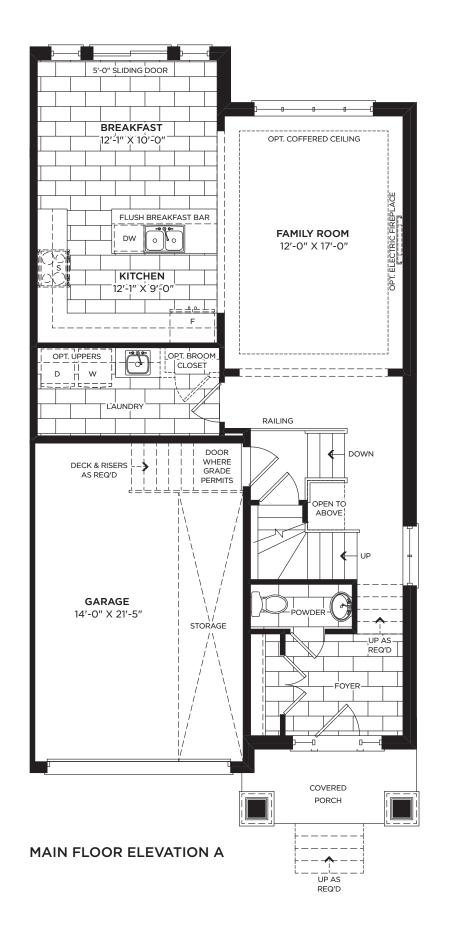
ELEVATION B

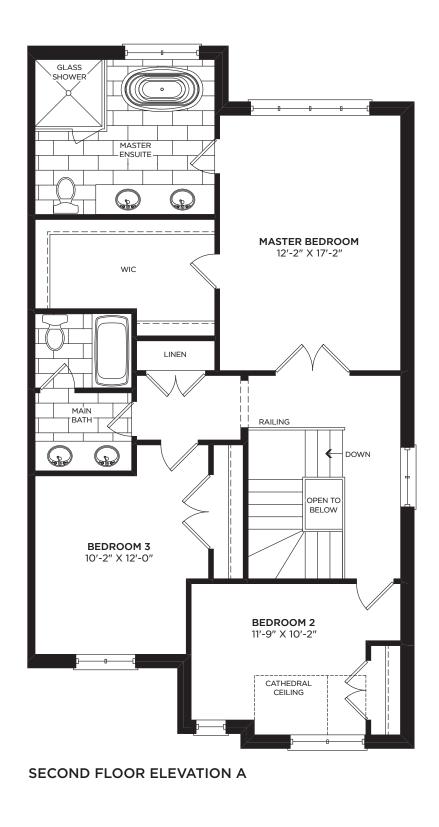
THE BROOK TH-5 2,046 SQ. FT.

THE CANAL TH-3 1,876 SQ. FT. **THE CREEK TH-2** 1,784 SQ. FT.

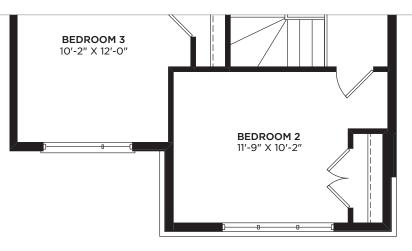
THE GULF TH-1 1,655 SQ. FT.

THE SPRING TH-4 2,002 SQ. FT.

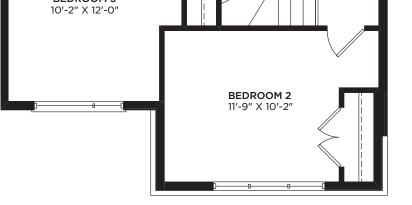




GARAGE 14'-0" X 21'-5" COVERED PORCH MAIN FLOOR ELEVATION B ----UP AS REQ'D



SECOND FLOOR ELEVATION B



UNFINISHED **BASEMENT** LOCATION OF FURNACE AND HOT WATER HEATER MAY VARY UNEXCAVATED POSSIBLE LOW HEADROOM OPT. COLD CELLAR WHERE GRADING

BASEMENT ELEVATION A & B