



**ELEVATION A** 

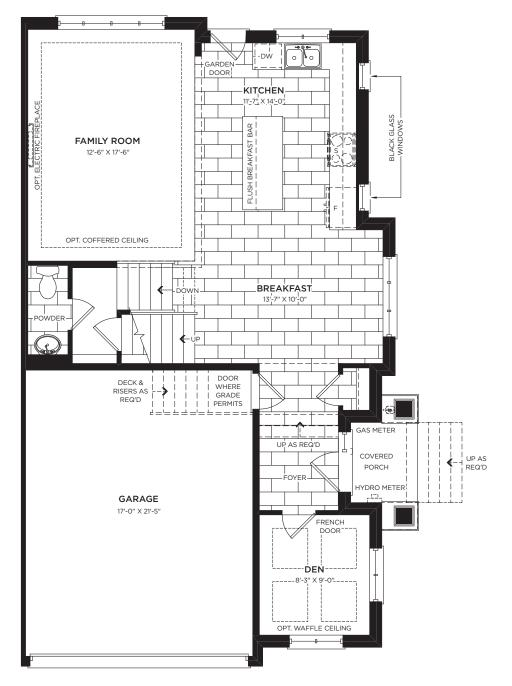
**THE SPRING TH-4** 2,001 SQ. FT. **THE GULF TH-1** 1,655 SQ. FT.



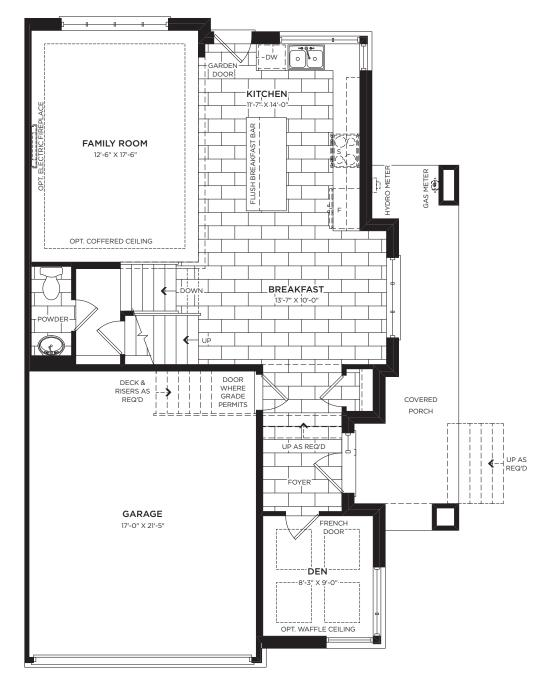
ELEVATION B

THE BROOK TH-5 2,046 SQ. FT. THE CANAL TH-3 1,876 SQ. FT. **THE CREEK TH-2** 1,780 SQ. FT. **THE CANAL TH-3** 1,877 SQ. FT. **THE BROOK TH-5** 2,056 SQ. FT.

**THE CREEK TH-2** 1,784 SQ. FT. **THE GULF TH-1** 1,655 SQ. FT. THE SPRING TH-4 2,002 SQ. FT.

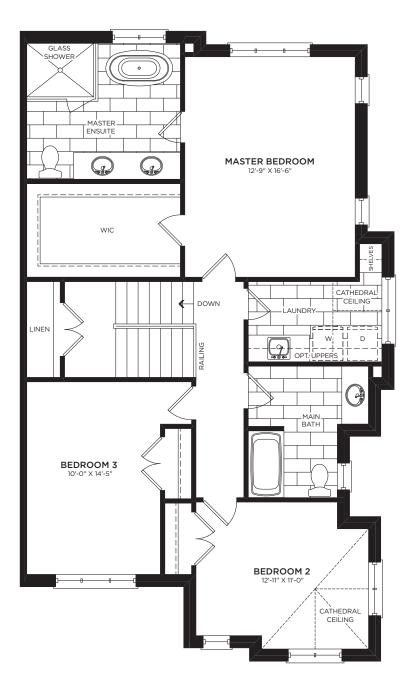


MAIN FLOOR ELEVATION A

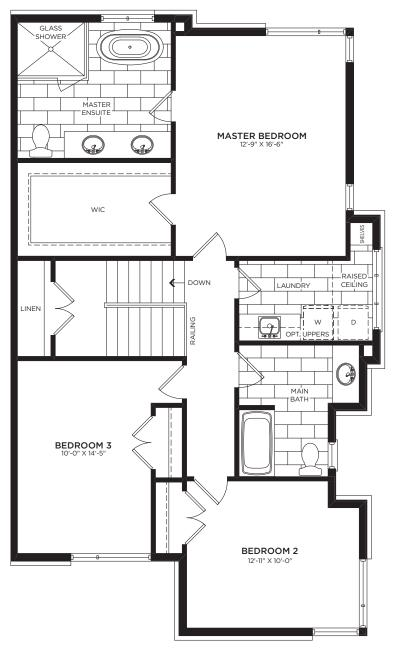


MAIN FLOOR ELEVATION B

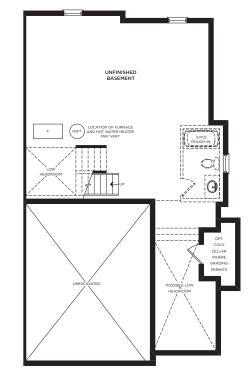
## TOWNS THE BROOK CORNER UNIT ELEVATION & 2,056 SQ. FT. | ELEVATION & 2,046 SQ. FT.



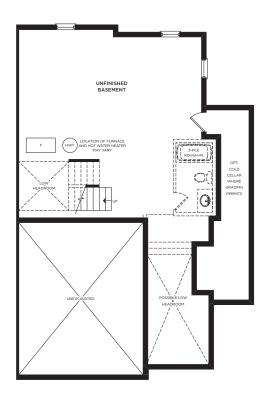
SECOND FLOOR ELEVATION A



## SECOND FLOOR ELEVATION B



BASEMENT ELEVATION A



BASEMENT ELEVATION B



